Rainwater Harvesting - Booster Pump

Job Name	Contractor
Job Location	Approval
Engineer	Contractor's P.O. No.
Approval	Representative

RWP-3-DVM

Duplex Vertical Multistage Booster Pump Package

Specification

Watts RWP-3-DVM Duplex Multistage Booster Pump Package provides flow and pressure of rainwater in RainCycle commercial rainwater harvesting systems. Rated for flows up to 150 GPM and 125 PSI, this package includes Goulds e-SV vertical multistage pumps to maximize energy efficiency, service life and reduce maintenance.

The package is pre-plumbed on a stainless steel skid base for fast installation and includes check valves, safety pressure relief valves, isolation valves and pressure gauges. Variable speed drives with a 4-20mA pressure sensor are included when ordered with a Rainwater Control Station using a CR, VP, or VC control panel. The variable speed drive shall be installed on the Rainwater Control Station skid for ease of system installation, operation and maintenance.

Features

Booster Pump

- Top fill plug with air vent
- Replaceable mechanical seal without pump disassembly
- Self-aligning replaceable diffuser wear rings made from PPS glass filled technopolymer for maximum durability
- Tungsten carbide/silicone carbide intermediate bush bearing

Motor

- Standard NEMA TC Frame motors with open drip proof rating
- 3500 RPM nominal
- 1.25 Service Factor
- Motor insulation class F
- Energy efficient with EISA compliance

Skid Package

- Pre-plumbed with check valve, safety pressure relief valve, isolation valves and pressure gauges
- Includes duplex variable speed drives when ordered with a RainCycle Rainwater Control Station
- Durable stainless steel skid base
- Factory tested package

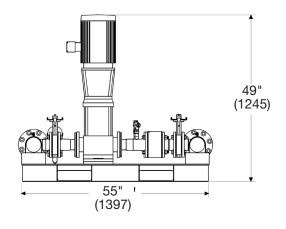
Ordering Base Code RWP-3-DVM

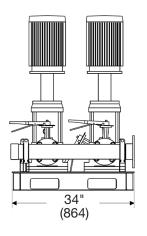
Piping Material: (required) Suffix Description			
-PVC	PVC Schedule 80		
-CTL	Copper Type L		
-304	304 Stainless Steel		
	(schedule 10)		
-316	316 Stainless Steel		
	(schedule 10)		

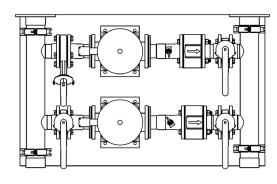
Electrical Supply: (required) Suffix Description		
-208V	208V/3ph/60hz Supply Power	
-240V	240V/3ph/60hz Supply Power	
-480V	480V/3ph/60hz Supply Power	
-575V	575V/3ph/60hz Supply Power \Box	



Dimensions







Complete Model #	RWP-3-DVM		
	Base Code	Piping	Electrical

Additional Information Required:

Required Flow	Gallons Per Minute
Required Total Dynamic Head (THD)*	Feet
Distance from storage tank**	Feet
Toilet Type	Flush Valve or Flapper
Pump Configuration	Lead/Lag or Alternating

^{*} Prior to sizing, inform Watts Engineering if the booster pump will be installed at a distance greater than 100 feet from to the Rainwater Control Station or at a different elevation.

Contact Watts Engineering for a comprehensive submittal package based upon the selected configuration.

NOTICE

The information contained herein is not intended to replace the full product installation and safety information available or the experience of a trained product installer. You are required to thoroughly read all installation instructions and product safety information before beginning the installation of this product.

WARNING

Rainwater supplied by Watts rainwater systems is non-potable water and is not intended for potable water applications. DO NOT DRINK WATER supplied from Watts rainwater systems and related equipment. Users shall determine the suitability of the product for the intended application before using.



USA: Tel: (978) 689-6066 • Fax: (978) 975-8350 • Watts.com
Canada: Tel: (905) 332-4090 • Fax: (905) 332-7068 • Watts.ca
Latin America: Tel: (52) 81-1001-8600 • Fax: (52) 81-8000-7091 • Watts.com

ES-RWP-3-DVM 1919 © 2019 Watts