# **Engineering Specification**

Job Name	Contractor
Job Location	Approval
Engineer	Contractor's P.O. No.
Approval	Representative

# **LEAD FREE\***

# Series LFFBV-3C-M1, LFFBVS-3C-M1

# 2-Piece, Full Port, Lead Free\* DZR\*\*\* Brass Ball Valves

1/4" - 4"

Series LFFBV-3C-M1 2-piece, full port, Lead Free\* ball valves are used in commercial and industrial applications for a full range of liquids and gases.

They feature a bottom-loaded blowout proof stem, virgin PTFE seats, thrust washer, and adjustable stem packing gland, stem packing nut, chrome plated Lead Free\* brass ball, copper silicon alloy brass adapter, and steel handle. The Series LFFBV-3C-M1, LFFBVS-3C-M1 features Lead Free\* construction to comply with Lead Free\* installation requirements.

#### **Features**

- Lead Free\* forged copper silicon alloy body and adapter
- Certified to NSF/ANSI standards 61 and 372 For Potable Water and Lead Free Applications
- CSA approved threaded valves only 1/4" 3" -For Gas Applications
- UL Listed (Threaded Valves 1/4" 2", Solder Valves 1/2" 2") -For Gas and Trim & Drain Applications
- FM Listed (Threaded Valves 1/4" 2", Solder Valves 1/2" 2") For Fire Protection Applications
- Fluorocarbon elastomer stem O-ring prevents stem leaks
- Adjustable stem packing gland for easy maintenance
- PTFE stem packing seal, thrust washer, and seats for reliable performance
- Bottom loaded blowout proof stem
- Valves comply to manufacturing standard MSS-SP-110

#### Models

**LFFBV-3C-M1** ½" – 4" with threaded connections **LFFBVS-3C-M1** ½" – 3" with solder connections

#### Pressure - Temperature

Temperature Range: 0°F to 400°F (-18°C to 204°C)



# Pressure Ratings LFFBV-3C-M1:

1/4" - 2" 600psi (41 bar) WOG, non-shock,

150psi (10.3 bar) WSP

2½" - 4" 400psi (27.5 bar) WOG, non-shock,

125psi (8.6 bar) WSP

#### LFFBVS-3C-M1:

1/2" - 2" 600psi (41 bar) WOG, non-shock,

150psi (10.3 bar) WSP

2½" - 3" 400psi (27.5 bar) WOG, non-shock,

125psi (8.6 bar) WSP

## **Approvals**

1/4" - 4" LFFBV-3C-M1

1/2" - 3" LFFBVS-3CM1

Certified to NSF/ANSI standards 61 and 372

1/4" - 2" LFFBV-3C-M1 UL/FM approved

1/2" - 2" LFFBVS-3C-M1 UL Listed



# Gas Approvals (Threaded Valves Only)

½" – 2" ASME B16.33, CSA ASME B16.44



½ psig, 5psig, and 125psig (14, 34 and 862 kPa) @ 0°F to 125°F (-18°C to 52°C)

2½" - 3" ASME B16.38, CSA, ASME B16.44

> ½ psig, 5psig, and 125psig (14, 34 and 862 kPa) @ 0°F to 125°F (-18°C to 52°C)

#### NOTICE

Apply heat with the flame directed AWAY from the center of the valve body. Excessive heat can harm the seats. After soldering, the packing nut may have to be tightened.

### NOTICE

The information contained herein is not intended to replace the full product installation and safety information available or the experience of a trained product installer. You are required to thoroughly read all installation instructions and product safety information before beginning the installation of this product.

Inquire with governing authorities for local installation requirements



 $<sup>^{*}</sup>$ The wetted surface of this product contacted by consumable water contains less than 0.25% of lead by weight.

<sup>\*\*</sup>This valve is designed to be soft soldered into lines without disassembly, using a low temperature solder to 420°F (216°C). Higher temperature solders may damage the seat material.

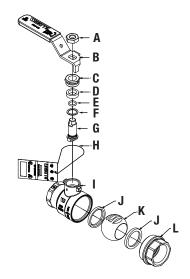
<sup>\*\*\*</sup> DZR as per the requirements of ISO 6509

# **Specifications**

Approved valves shall be a Lead Free\* 2-Piece, Full Port, Ball Valve shall be constructed with Lead Free\* materials. Lead Free\* valves shall comply with state codes and standards, where applicable, requiring reduced lead content. Seats and stem packing shall be virgin PTFE. Stem shall be bottom loaded, blowout proof design with fluorocarbon elastomer O-ring to prevent stem leaks. The valve shall have chrome plated Lead Free\* brass ball and adjustable packing gland.

Threaded valves 1/4"-2" shall be CSA approved to 1/2, 5, and 125psig (14, 34 and 862 kPa), UL/FM approved and 1/4"-4" certified to NSF/ANSI standard 61/8. Solder valves 1/2"-2" to be UL listed FM approved, and certified to NSF/ANSI standard 61/8. Valve sizes 1/4"-2" shall be rated to 600psi (41 bar) WOG non-shock and 150psi (10.3 bar) WSP. Valve sizes  $2^1/2"-4"$  threaded, shall be rated to 400psi (27.5 bar) WOG non-shock and 125psi (8.6 bar) WSP. Valve sizes  $2^1/2"-3"$  solder shall be rated to 400psi (27.5 bar) WOG non-shock and 125psi (8.6 bar) WSP. Valve shall be a Watts Series LFFBV-3C-M1 (threaded) or LFFBV-3C-M1 (solder).

## **Materials**



A Handle Nut

Zinc plated carbon steel

Zinc plated carbon steel with vinyl insulator

C Packing Nut Brass
D Stem Packing Virgin PTFE

F Thrust WasherF Uorocarbon elastomer (FKM)F Virgin PTFE (for the 2" - 4")

G Stem Brass

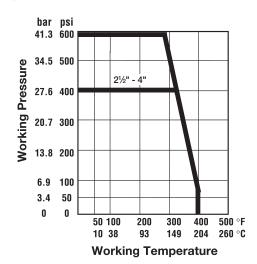
H Tag Cardboard, Mylar coated both sides
I Body Forged Lead Free Brass (DZR per

requirements of ISO 6509)

J Seats Virgin PTFE

K Ball Chrome plated Lead Free\* brass
 L Adapter Forged Lead Free Brass (DZR per requirements of ISO 6509)

# Temperature - Pressure

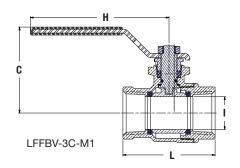


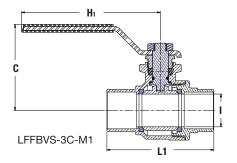
\*See application note on reverse side for solder end valves with regards to pressure/temperature rating.

# **Options**

SS Stainless steel ball and stem

TH Tee handle
QC Quick connect
CC Cap and chain





# **Dimensions - Weights**

SIZE		DIMENSIONS								WEIGHT						
	С		Н		H <sub>1</sub>		I		L		L1		Threaded		Solder	
in.	in.	mm	in.	mm	in.	mm	in.	mm	in.	mm	in.	mm	lbs.	kg	lbs.	kg
1/4	1 <sup>13</sup> ⁄16	46	37/16	87	-	-	1/2	13	17//8	48	-	-	0.4	0.2	-	-
3/8	1 <sup>13</sup> ⁄16	46	37/16	87	-	-	1/2	13	17//8	48	-	-	0.4	0.2	-	-
1/2	1 <sup>13</sup> ⁄16	46	37/16	87	37/16	87	1/2	13	23/8	61	21/16	52	0.4	0.2	0.4	0.2
3/4	21/4	53	41/16	103	41/16	103	3/4	18	27/16	62	21/2	66	0.7	0.3	0.6	0.3
1	23/8	60	41/4	108	41/4	108	<b>1</b> 5⁄16	24	31/16	77	31/4	83	1.2	0.5	1.0	0.5
11/4	21/2	64	41/4	108	41/4	108	11/4	31	36/16	85	33/4	93	1.6	0.7	1.5	0.7
11/2	3	76	51/4	135	5 <sup>5</sup> ⁄16	135	11/2	37	33/4	93	41/4	107	2.4	1.1	2.2	1.0
2	31/2	89	6	152	6	152	1 <sup>15</sup> / <sub>16</sub>	50	41/8	108	51/4	135	4.0	1.8	3.9	1.7
21/2	41/16	103	73/8	187	73/8	187	21/2	64	51/2	140	61/4	158	8.3	3.8	6.6	3.0
3	41/2	114	73/4	197	73/4	197	3	75	65/16	161	73/8	184	12.5	5.7	9.4	4.3
4	511/32	136	95/8	245	-	-	4	102	75/8	194	-	-	23.3	10.6	-	-

# **Ordering Chart**

	VALVE			LOCKING HANDLE KIT		STEM EXTENSION			
Ordering Code	Valve Description	Connection Type	Ordering Code	Description	Size	Ordering Code	Description	Size	
88005596	1/4" LFFBV-3C-M1	Threaded	0789534	#1 LL-HK-LFFBV-3C M1	Fits 1/4" - 1/2"	0789542	SXI-HK-1A StemExtension	1/4"-1/2" 3C/3CM1/G2	
88005598	3/8" LFFBV-3C-M1	Threaded	0789534	#1 LL-HK-LFFBV-3C M1	Fits 1/4" - 1/2"	0789542	SXI-HK-1A StemExtension	1/4"-1/2" 3C/3CM1/G2	
88005687	½"LFFBV-3C-M1	Threaded	0789534	#1 LL-HK-LFFBV-3C M1	Fits 1/4" - 1/2"	0789542	SXI-HK-1A StemExtension	1/4"-1/2" 3C/3CM1/G2	
88005688	3/4" LFFBV-3C-M1	Threaded	0789535	#2 LL-HK-LFFBV-3C M1	Fits ¾"	0789543	SXI-HK-2A StemExtension	3/4" 3C-M1 Only	
88005689	1" LFFBV-3C-M1	Threaded	0789536	#3 LL-HK LFFBV-3C M1	Fits 1"-11/4"	0789544	SXI-HK-3A StemExtension	1" - 11/4" 3C-M1 Only	
88005694	11/4" LFFBV-3C-M1	Threaded	0789536	#3 LL-HK LFFBV-3C M1	Fits 1"-11/4"	0789544	SXI-HK-3A StemExtension	1" - 11/4" 3C-M1 Only	
88005695	1½" LFFBV-3C-M1	Threaded	0789537	#4 LL-HK LFFBV-3C M1	Fits 1½"	0789545	SXI-HK-4A StemExtension	1½" 3C-M1 Only	
88005696	2" LFFBV-3C-M1	Threaded	0789538	#5 LL-HK LFFBV-3C M1	Fits 2"	0789546	SXI-HK-5A StemExtension	2" 3C/3CM1/G2	
88005697	2½" LFFBV-3C-M1	Threaded	0789539	#6 LL-HK LFFBV-3C M1	Fits 21/2"	0789547	SXI-HK-6A StemExtension	2½" 3C/3CM1/G2	
88005698	3" LFFBV-3C-M1	Threaded	0789540	#7 LL-HK LFFBV-3C M1	Fits 3"	0789548	SXI-HK-7A StemExtension	3" 3C/3CM1/G2	
88005699	4" LFFBV-3C-M1	Threaded	0789541	#8 LL-HK LFFBV-3C M1	Fits 4"	0789549	SXI-HK-8A StemExtension	4" 3C/3CM1/G2	
88005700	½" LFFBVS-3C-M1	Solder	0789534	#1 LL-HK-LFFBV-3C M1	Fits 1/4" - 1/2"	0789542	SXI-HK-1A StemExtension	1/4"-1/2" 3C/3CM1/G2	
88005701	3/4" LFFBVS-3C-M1	Solder	0789535	#2 LL-HK-LFFBV-3C M1	Fits ¾"	0789543	SXI-HK-2A StemExtension	3/4" 3C-M1 Only	
88005702	1" LFFBVS-3C-M1	Solder	0789536	#3 LL-HK LFFBV-3C M1	Fits 1"-11/4"	0789544	SXI-HK-3A StemExtension	1" - 11/4" 3C-M1 Only	
88005703	11/4" LFFBVS-3C-M1	Solder	0789536	#3 LL-HK LFFBV-3C M1	Fits 1"-11/4"	0789544	SXI-HK-3A StemExtension	1" - 11/4" 3C-M1 Only	
88005704	1½" LFFBVS-3C-M1	Solder	0789537	#4 LL-HK LFFBV-3C M1	Fits 11/2"	0789545	SXI-HK-4A StemExtension	1½" 3C-M1 Only	
88005705	2" LFFBVS-3C-M1	Solder	0789538	#5 LL-HK LFFBV-3C M1	Fits 2"	0789546	SXI-HK-5A StemExtension	2" 3C/3CM1/G2	
88005706	2½" LFFBVS-3C-M1	Solder	0789539	#6 LL-HK LFFBV-3C M1	Fits 21/2"	0789547	SXI-HK-6A StemExtension	2½" 3C/3CM1/G2	
88005707	3" LFFBVS-3C-M1	Solder	0789540	#7 LL-HK LFFBV-3C M1	Fits 3"	0789548	SXI-HK-7A StemExtension	3" 3C/3CM1/G2	



USA: T: (978) 689-6066 • Watts.com
Canada: T: (888) 208-8927 • Watts.ca
Latin America: T: (52) 55-4122-0138 • Watts.com

ES-LFFBV-3C-M1 2421 © 2024 Watts