For Commercial and Industrial Applications

Job Name	Contractor
Job Location	Approval
Engineer	Contractor's P.O. No.
Approval	Representative

Series B6002 2-Piece, Standard Port, Bronze Ball Valves

Sizes: 1/4" - 1" (8 - 25mm)

Series B6002 2-Piece, Standard Port, Bronze Ball Valves are special versions of the B6000 Series with male NPT threads at one end. These valves are specifically designed for use on manifold systems, OEM applications or other situations where it is desirable to install the ball valve directly to a female NPT connection.

Features

- Durafill[®] (carbon/glass filled PTFE) seats for sizes ¼" ½" (8-15mm); Uniseal[®] (enhanced PTFE) seats for sizes ¾" & 1" (20 & 25mm) for longer lasting seats in high or low temperature applications
- · Suitable for a full range of liquids and gases
- Chrome plated brass ball is wiped clean during each operation of the valve
- · Minimal pressure drop due to large ports
- · Blowout proof, pressure retaining stem
- Pressure rated at 600psi (41 bars) WOG non-shock; 150psi (10 bars) WSP
- · NPT threaded female inlet x NPT threaded male outlet
- High cycle life reinforced PTFE stem packing seal and thrust washer
- · Vinyl insulator on heavy duty, zinc-plated, carbon steel handle
- · Quarter-turn open or close operation
- · Low operating torque
- · Adjustable stem packing gland
- Each valve factory tested

Specifications

A 2-piece standard port bronze ball valve to be installed as indicated on the plans. The valve must have a blowout proof pressure retaining stem, Durafill[®] seats ($\frac{1}{4}$ " - $\frac{1}{2}$ ") or Uniseal[®] seats ($\frac{3}{4}$ " & 1"), reinforced PTFE stem packing seal, adjustable packing and chrome plated brass ball. Pressure rating no less than 600psi (41 bars) WOG non-shock and 150psi (10 bars) WSP. Valve shall have female NPT x male NPT end connections and conform to MSS-SP-110. Valve shall be a Watts Regulator Company Series B6002.

Durafill[®] is a registered trademark of Cargill, Limited. Uniseal[®] is a registered trademark of Uniseal, Incorporated. Teflon[®] is a registered trademark of the E.I. Dupont de Nemours & Company, Incorporated.



Options

- Suffix
- BS Balancing stop
- GS Ground Washer
- LH Locking lever handle
- OV Oval handle
- OVLH Oval locking handle
 - RH Round handle
 - SH Stainless steel handle and nut
 - SS 316 stainless steel ball and stem
 - TH Tee handles $\frac{1}{4}$ 2" (6 51mm)
 - VT Virgin Teflon® seat material
 - XH Extended handle
 - Z15 Less lever and nut
 - 04 Mineral filled PTFE seats and seals (available only with 316SS ball and stem)

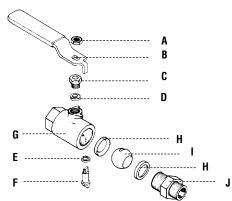
Pressure — Temperature

Temperature Range: -20°F – 450°F (-29°C – 232°C) @ 50psi (3.4 bars) Maximum Working Pressure: 600psi (41 bars) WOG non-shock; 150psi (10 bars) WSP



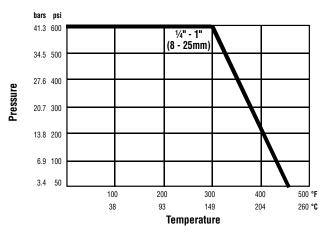
Watts product specifications in U.S. customary units and metric are approximate and are provided for reference only. For precise measurements, please contact Watts Technical Service. Watts reserves the right to change or modify product design, construction, specifications, or materials without prior notice and without incurring any obligation to make such changes and modifications on Watts products previously or subsequently sold.

Materials



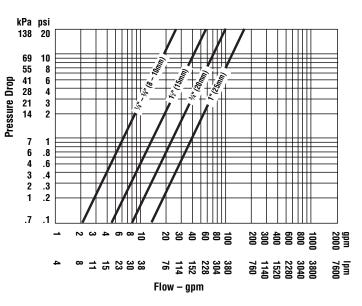
A B	Handle Nut Handle	Zinc Plated Carbon Steel Zinc Plated Carbon Steel with Vinyl Insulator
C	Packing Nut	Brass ASTM B16, C36000
D	Stem Packing	Glass Reinforced PTFE
Ε	Thrust Washer	Glass Reinforced PTFE
F	Stem	Brass ASTM B16, C36000
G	Body	Cast Bronze ASTM B584, C84400
Н	Seats	Durafill [®] ($\frac{1}{4}$ " – $\frac{1}{2}$ ")
		Uniseal® (¾" – 1")
I.	Ball	Chrome Plated Brass ASTM B16, C36000
J	Adapter	Brass ASTM B16, C36000

Valve Seat Rating

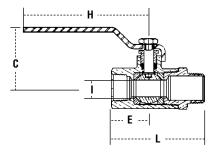


SIZE	(DN)	RATING				
in.	тт	Cv				
1/4, 3/8	8, 10	6.3				
1⁄2	15	15				
3⁄4	20	25				
1	25	40				

Pressure Drop vs. Flow



Dimensions — Weights



SIZE	E (DN)			DIMENSIONS						WEIGHT			GHT		
		C		E		Н		I L		L					
		Center to Handle		Center	to End	Radius o	f Handle	Ball Orifice		Ball Orifice		End to End			
in.	тт	in.	тт	in.	тт	in.	тт	in.	тт	in.	тт	lbs.	kg.		
1⁄4	8	1 ¾	45	1 ½16	27	3 ¹ ⁄16	78	3⁄8	10	21/2	64	.58	.26		
3⁄8	10	13⁄4	45	1 ½16	27	31/16	78	3⁄8	10	21/2	64	.60	.27		
1⁄2	15	13⁄4	45	1 ½16	27	3 ¹³ ⁄16	97	1/2	13	27/8	73	.63	.28		
3⁄4	20	2 ¹ ⁄16	52	1 7⁄16	37	3 ¹³ ⁄16	97	¹¹ ⁄16	17	37⁄16	87	1.19	.54		
1	25	23/8	60	1 ¹¹ ⁄16	43	4%16	116	7/8	22	41/8	105	2.13	.96		





USA: 815 Chestnut St., No. Andover, MA 01845-6098; www.wattsreg.com **Canada:** 5435 North Service Rd., Burlington, ONT. L7L 5H7; www.wattscanada.ca