### **Engineering Specification**

Contractor -

Approval -

Contractor's P.O. No. -----

Representative ------

Job Name -

Job Location —

Engineer -

Approval -



# Series LFFBV-3 Press-M2

2-Piece, Full Port, Lead Free\* DZR\*\* Brass Ball Valves with Integral Press Fitting End Connection

Designed for use in ProPress® Piping Systems  $1\!\!/_2"-4"$ 

The Series LFFBV-3 Press-M2 features Lead Free\* construction to comply with low lead installation requirements.

### Features

- Lead Free\* brass body
- $\bullet$  Tested and Certified to NSF/ANSI 61 Annex G  $^{1\!/_2"}$  4"
- Designed for types K, L, and M hard copper tubing  $1\!\!/ 2"$  4" and soft copper tubing  $1\!\!/ 2"$   $11\!\!/ 4"$
- Press end connections comply to ASTM-B88
- Press connection rated to 250psi CWP up to 100°F (13.8 bar to 121°C)
- Bottom loaded, blowout proof stem
- PTFE seats, seals and thrust washers

### Applications

- Lead free and potable water installations
- Commercial, Residential, Industrial plumbing
- Hydronics

\*The wetted surface of this product contacted by consumable water contains less than 0.25% of lead by weight.

\*\* DZR as per the requirements of ISO 6509

ProPress® is a registered trademark of Viega N.A.



LFFBV-3 Press-M2

### Approvals

NSF/ANSI 372 - Lead content NSF/ANSI 61 - Health effects NSF/ANSI 14 - Plastic piping system components

RoHS Certification Directive 2011/65/EU



RoHS

### Specification

Approved valve to be 2-piece, full port, forged body of Lead Free\* brass. Certified to NSF/ANSI 61 Annex G by UL for potable water applications. Lead Free\* brass ball and PTFE seats, seal, and thrust washer required. Press fitting rated to 250psi CWP up to 100°F (13.8 bar to 37.78°C) and press ends must comply to ASTM-B88. The valve shall be constructed using Lead Free\* brass. Lead Free\* brass ball valves shall comply with state codes and standards, where applicable, requiring reduced lead content. Valve shall be a Watts Series LFFBV-3 Press-M2.

#### NOTICE

The information contained herein is not intended to replace the full product installation and safety information available or the experience of a trained product installer. You are required to thoroughly read all installation instructions and product safety information before beginning the installation of this product.

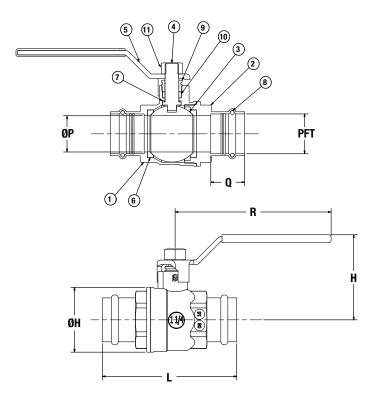
Inquire with governing authorities for local installation requirements

Watts product specifications in U.S. customary units and metric are approximate and are provided for reference only. For precise measurements, please contact Watts Technical Service. Watts reserves the right to change or modify product design, construction, specifications, or materials without prior notice and without incurring any obligation to make such changes and modifications on Watts products previously or subsequently sold.



# Small Size Valves 1/2" to 2"

### Materials



N POS	PART NAME	MATERIAL	N PCS
1	Body	Brass (DZR per requirements of ISO 6509)	1
2	Adaptor	Brass (DZR per requirements of ISO 6509)	1
3	Ball	Brass (DZR per requirements of ISO 6509)	1
4	Stem	Brass (DZR per requirements of ISO 6509)	1
5	Handle	Steel	1
6	Ball Seat	PTFE	2
7	Thrust Washer	PTFE	1
8	0-Ring	EPDM	2
9	Packing Nut	Brass	1
10	Packing Gland	PTFE	2
11	Nut	Steel	1

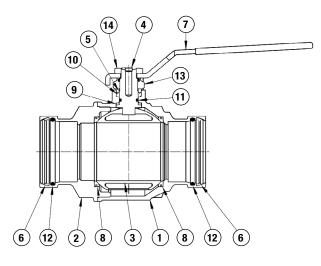
## Dimensions-Weights

	SIZE			DIMENSIONS										WEI	GHT
ORDERING	PFT	Ø	iΡ	(	2	Ø	Н		Ĺ	H	1	I	3		
CODE	in	in	mm	in	mm	in	mm	in	mm	in	mm	in	mm	Lbs	kgs
88005493	1/2	9⁄16	14.5	11/8	28.0	<b>1</b> ¾16	30.0	3¾	86.5	<b>1</b> <sup>11</sup> /16	42.2	<b>3</b> <sup>13</sup> ⁄16	97.0	0.51	0.23
88005494	3⁄4	3⁄4	19.0	<b>1</b> <sup>3</sup> ⁄16	30.0	1½	37.5	31/8	97.9	<b>1</b> <sup>15</sup> ⁄16	48.7	<b>3</b> <sup>13</sup> ⁄16	97.0	0.78	0.35
88005495	1	1	25.0	<b>1</b> <sup>3</sup> ⁄16	30.0	11/8	47.0	<b>4</b> <sup>1</sup> / <sub>8</sub>	105.0	<b>2</b> 5⁄16	58.5	47/16	112.0	1.22	0.55
88005496	11/4	11/4	32.0	<b>1</b> <sup>3</sup> ⁄16	30.0	21/4	57.0	4%16	116.5	23/4	69.3	5 <sup>3</sup> ⁄16	132.0	1.67	0.76
88005497	1½	<b>1</b> %16	39.0	1%	35.0	<b>2</b> <sup>11</sup> /16	69.0	<b>5</b> <sup>3</sup> ⁄16	131.1	2 <sup>15</sup> /16	74.5	<b>5</b> <sup>3</sup> ⁄16	132.0	2.42	1.10
88005498	2	<b>1</b> <sup>15</sup> ⁄16	50.0	<b>1</b> %16	40.0	3¾	86.5	6	152.5	37/16	88.0	<b>6</b> 7⁄16	163.5	3.87	1.76

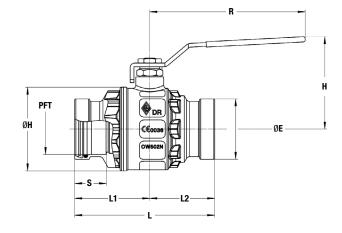
	ACCESSORIES									
	Stem Extension		Locking Handle		Replacement Handle					
Ordering Code	Description	Ordering Code	Description	Ordering Code	Description					
88005505	1/2" - 3/4" HK SXI-Press-M2	0789520	Locking Handle KIT For 1/2" LFBV 3 Press	0789527	Replacement Handle KIT For 1/2" - 3/4" LFBV 3 Press					
88005507	1 HK SXI-Press-M2	0789525	Locking Handle KIT For 3/4" LFBV 3 Press	0789528	Replacement Handle KIT 1" LFBV 3 Press					
88005508	1¼" – 1½" HK SXI-Press-M2	0789521	Locking Handle KIT 1" LFBV 3 Press	0789529	Replacement Handle KIT 11/4" -11/2" LFBV 3 Press					
88005510	2 HK SXI-Press-M2	0789522	Locking Handle KIT 11/4"-11/2" LFBV 3 Press	0789530	Replacement Handle KIT For 2" LFBV 3 Press					
-	-	0789523	Locking Handle KIT For 2" LFBV 3 Press	-	-					

# Large Size Valves 21/2" to 4"

#### Materials



N POS	PART NAME	MATERIAL					
1	Body	Brass (DZR per requirements of ISO 6509)					
2	Adaptor	Brass (DZR per requirements of ISO 6509)					
3	Ball	Brass (DZR per requirements of ISO 6509)					
4	Stem	Brass (DZR per requirements of ISO 6509)					
5	Packing Gland	Lead Free* brass					
6	Compression Ring	Steel					
7	Handle	Steel DD11					
8	Ball Seat	PTFE					
9	Stem Seal/Thrust Washer	PTFE					
10	Stem Seal	PTFE					
11	0-ring	NBR					
12	0-ring	EPDM					
13	Nut	Steel CL 04					
14	Nut	Steel CL 04					



### **Dimensions – Weights**

	SIZE							DIME	NSIONS					WEI	GHT
ORDERING		6	ðP		Q		ØН		L		Н		R		
CODE	in.	in.	тт	in.	тт	in.	тт	in.	mm	in.	тт	in.	тт	Lbs	Kgs
88005499	21/2	2.421	61.4934	1.575	40.005	4.173	105.9942	6.5	165.1	4.61	117.094	9.45	240.03	7.165	3.25
88005500	3	2.894	73.5076	1.77	44.958	4.882	124.0028	7.38	187.452	4.96	125.984	9.45	240.03	9.8	4.45
88005501	4	3.839	97.5106	2.125	53.975	6.299	159.9946	9.21	233.934	5.91	150.114	9.53	242.062	17.62	7.99

ACCESSORIES									
	Stem Extension		Locking Handle	Replacement Handle					
Ordering Code	Description	Ordering Code	Description	Ordering Code	Description				
88005568	2-1/2 - 3 HK SXI-Press-M2	0789524	Locking Handle KIT For 2 1/2" - 3" LFBV 3 Press	0789531	Replacement Handle KIT For 2 1/2" - 3" LFBV 3 Press				
88005570	4 HK SXI-Press-M2	0789526	Locking Handle KIT For 4" LFBV 3 Press	0789533	Replacement Handle KIT For 4" LFBV 3 Press				

